

# Recordall® Disc Meters

Engineered Polymer, Sizes 5/8", 5/8" × 3/4", 3/4" and 1" NSF/ANSI Standards 61 and 372 Certified



#### **DESCRIPTION**

The Recordall Engineered Polymer Disc Series meters meet or exceed the most recent revision of AWWA Standard C710. Recordall Engineered Polymer Disc Series meters comply with the lead-free provisions of the Safe Drinking Water Act, are certified to NSF/ANSI Standards 61 and 372 (Trade Designations: M25 PN and M40 PN) and carry the NSF-61 mark on the housing. All components of the lead-free, engineered polymer meter (disc, chamber, housing, seals, and so on) comprise the certified system.

**Applications:** For use in measurement of potable cold water in residential, commercial and industrial services where flow is in one direction only.

**Operation:** Water flows through the meter's strainer and into the measuring chamber where it causes the disc to nutate. The disc, which moves freely, nutates on its own ball, guided by a thrust roller. A drive magnet transmits the motion of the disc to a follower magnet located within the permanently sealed register. The follower magnet is connected to the register gear train. The gear train reduces the disc nutations into volume totalization units displayed on the register or encoder face.

**Operating Performance:** The Recordall Disc Series meters meet or exceed registration accuracy for the low flow rates (95%), normal operating flow rates ( $100 \pm 1.5\%$ ), and maximum continuous operation flow rates as specifically stated in AWWA Standard C710.

**Construction:** Recordall Disc meter construction, which complies with ANSI/AWWA standard C710, consists of three basic components: meter housing, measuring chamber and permanently sealed register or encoder. The water meter is engineered polymer with externally-threaded spuds. A corrosion-resistant engineered polymer material is used for the measuring chamber.

Magnetic Drive: Direct magnetic drive, through the use of high-strength magnets, provides positive, reliable and dependable register coupling for straight-reading or AMR/AMI meter reading options.

**Tamper-Proof Features:** Unauthorized removal of the register or encoder is inhibited by the option of a tamper detection seal wire screw, TORX® tamper-resistant seal screw or the proprietary tamper-resistant keyed seal screw. Each can be installed at the meter site or at the factory.

**Maintenance:** Badger Meter Recordall Disc Series meters are designed and manufactured to provide long-term service with minimal maintenance. When maintenance is required, it can be performed easily either at the meter installation or at any other convenient location.

To simplify maintenance, the register, measuring chamber, and strainer can be replaced without removing the meter housing from the installation. No change gears are required for accuracy calibration. Interchangeability of parts among like-sized meters and meter models also minimizes spare parts inventory investment. The built-in strainer has an effective straining area of twice the inlet size.

**Connections:** Tailpieces/Unions for installations of meters on various pipe types and sizes, including misaligned pipes, are available as an option.

## **Meter Spud and Connection Sizes**

Size Designation	×	"L" Laying Length	"B" Bore Dia.	Coupling Nut and Spud Thread	Tailpiece Pipe Thread (NPT)
5/8"	×	7-1/2"	5/8"	3/4" (5/8")	1/2"
5/8" × 3/4"	×	7-1/2"	5/8", 3/4"	1" (3/4")	3/4"
3/4"	×	9"	3/4"	1" (3/4")	3/4"
1"	×	10-3/4"	1"	1-1/4" (1")	1"

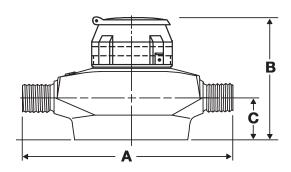
# **SPECIFICATIONS**

	5/8"	5/8" × 3/4"	3/4"	1"	
Typical Operating Range (100% ± 1.5%)	1/225 gpm (0.115.7 m³/hr)	1/225 gpm (0.115.7 m³/hr)	1/230 gpm (1.06.8 m³/hr)	3/450 gpm (0.1711.3 m³/hr)	
Low Flow (Min. 98.5%)	1/4 gpm (0.057 m³/hr)	4 gpm (0.057 m <sup>3</sup> /hr) 1/4 gpm (0.057 m <sup>3</sup> /hr) 1/4 gpm (0.057 m <sup>3</sup> /hr) 3/8		3/8 gpm (0.085 m³/hr)	
Maximum Continuous Operation	15 gpm (3.4 m³/hr)	15 gpm (3.4 m³/hr)	15 gpm (3.4 m³/hr) 15 gpm (3.4 m³/hr) 25 gpm (3.4 m²/hr)		
Pressure Loss at Maximum Continuous Operation	4.2 psi at 15 gpm (0.29 bar at 3.4 m³/hr)			3.1 psi at 25 gpm (0.21 bar at 5.7 m³/hr)	
Maximum Operating Temperature	80° F (26° C)	80° F (26° C)	80° F (26° C)	80° F (26° C)	
Maximum Operating Pressure	150 psi (10 bar)	150 psi (10 bar)	150 psi (10 bar)	150 psi (10 bar)	
Measuring Element	Nutating disc, positive displacement				
Meter Connections	Available in NL bronze and engineered polymer to fit spud thread bore diameter sizes:				
	5/8" (DN 15 mm)	3/4" (DN 15 mm)	3/4" (DN 15 mm)	1" (DN 25 mm)	

# Materials

Meter Housing	Engineered polymer	
Housing Bottom Plates	Engineered polymer	
Measuring Chamber	Engineered polymer	
Disc	Engineered polymer	
Strainer	Engineered polymer	
Disc Spindle	Stainless steel	
Magnet	Ceramic	
Magnet Spindle	Stainless steel	
Register Lid and Shroud	Engineered polymer, bronze	

# **DIMENSIONS**



Meter Size	Meter Model	A Laying Length	B Height Reg./RTR	C Centerline Base	Width	Approx. Shipping Weight
5/8" (15 mm)	25	7-1/2" (190 mm)	5-1/16" (128 mm)	1-3/4" (44 mm)	4-13/16" (122 mm)	2-1/2 lb (1 kg)
5/8" x 3/4" (15 mm)	25	7-1/2" (190 mm)	5-1/16" (128 mm)	1-3/4" (44 mm)	4-13/16" (122 mm)	2-1/2 lb (1 kg)
3/4" (20 mm)	25	9" (229 mm)	5-1/16" (128 mm)	1-3/4" (44 mm)	4-13/16" (122 mm)	3 lb (1.4 kg)
1" (25 mm)	40	10-3/4" (273 mm)	5-3/4" (146 mm)	1-15/16" (49 mm)	5-15/16" (151 mm)	5 lb (2.3 kg)

#### **REGISTERS / ENCODERS**

#### Standard—Sweep-Hand Registration

The standard register is a straight-reading, permanently sealed magnetic drive register. Dirt, moisture, tampering and lens fogging problems are eliminated. The register has a six-odometer wheel totalization display, 360° test circle with center sweep hand, and flow finder to detect leaks. Register gearing is made of self-lubricating engineered polymer, which minimizes friction and provides long life. The multi-position register simplifies meter installation and reading. The register capacity is 10,000,000 gallons (1,000,000 ft³, 100,000 m³).

A Model 25 register is used in this example:



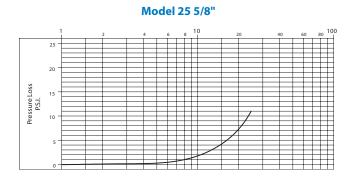
Meter Model	Gallon Cubic Feet		Cubic Meter	
	10	1	0.1/0.01	
25	10	1	0.1/0.01	
	10	1	0.1/0.01	
40	10	1	0.1/0.01	

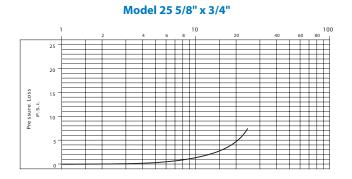
#### **Optional—Encoders for AMR/AMI Reading Solutions**

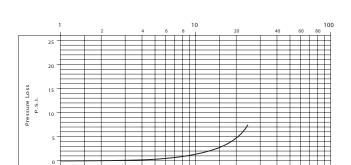
AMR/AMI solutions are available for all Recordall Disc Series meters. All reading options can be removed from the meter without disrupting water service. Badger Meter encoders provide years of reliable, accurate readings for a variety of applications and are also available prewired to Badger Meter approved AMR/AMI solutions. See details at <a href="https://www.badgermeter.com">www.badgermeter.com</a>.

#### **PRESSURE LOSS CHARTS**

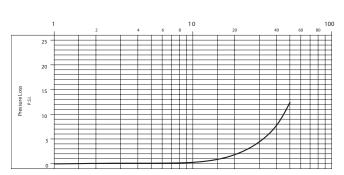
Rate of Flow in Gallons per Minute





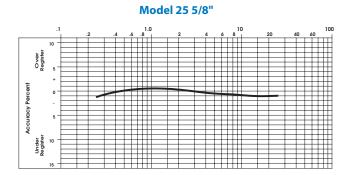


Model 25 3/4"

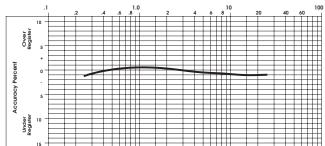


Model 40 1"

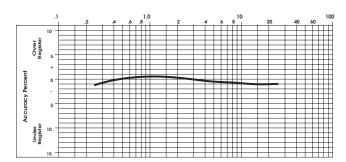
#### **ACCURACY CHARTS**



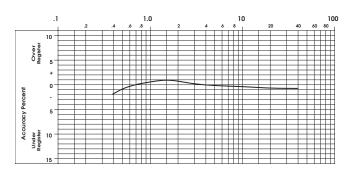
# Model 25 5/8" x 3/4"



#### Model 25 3/4"



#### Model 40 1"



# Making Water Visible®

MAKING WATER VISIBLE and RECORDALL are registered trademarks of Badger Meter, Inc. Other trademarks appearing in this document are the property of their respective entities. Due to continuous research, product improvements and enhancements, Badger Meter reserves the right to change product or system specifications without notice, except to the extent an outstanding contractual obligation exists. © 2015 Badger Meter, Inc. All rights reserved.

#### www.badgermeter.com